
Piecework & Quilting















+1+1+1+1+1+1+1+1+1+1+1





Louis Bourgeois







Gee's Bend Quilts











Amish Quilting Bee

Gee's Bend Quilting Bee









Hmong Story Cloth



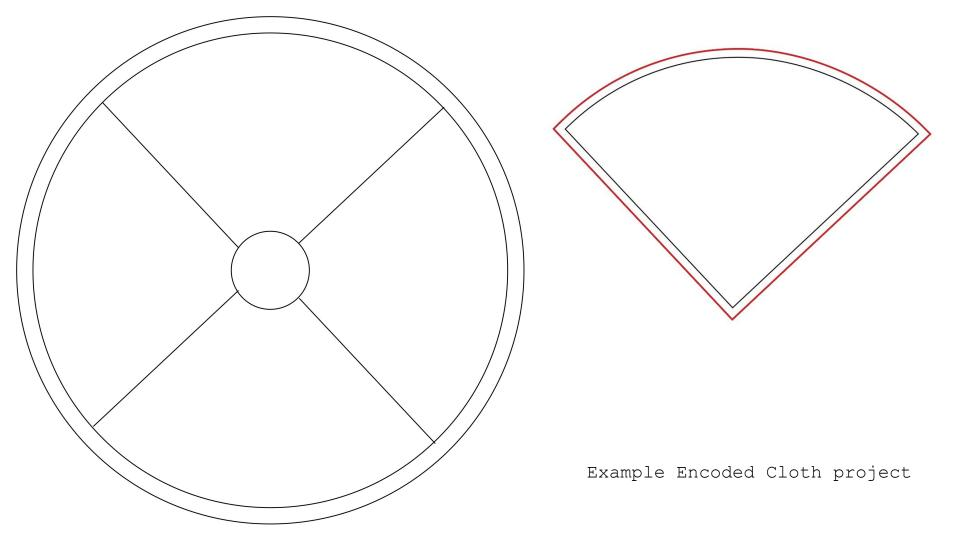



Mark Newport







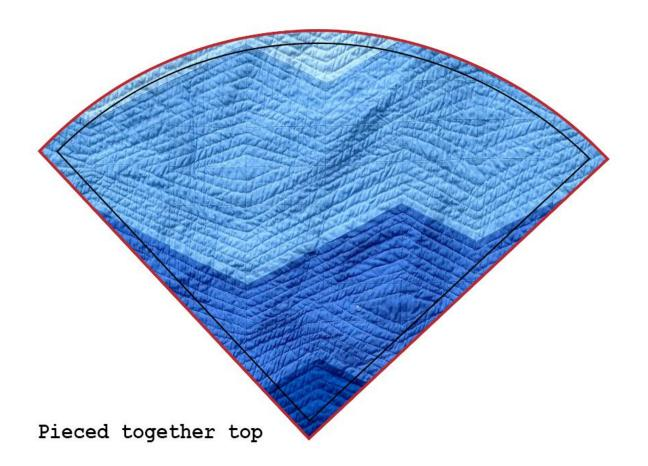
Elizabeth Talbot Scott








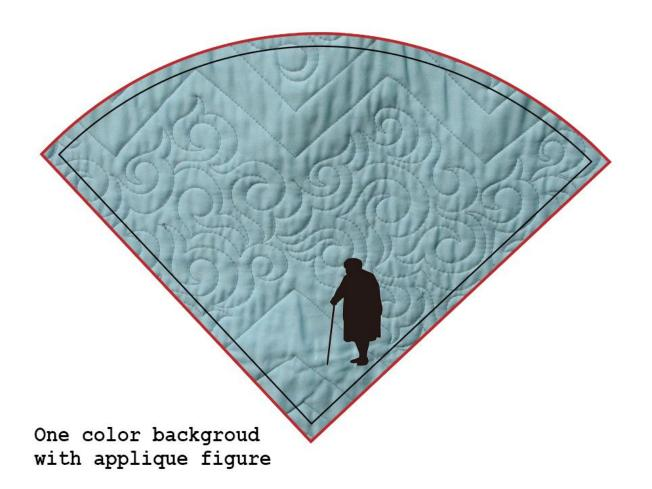












Order of operation:

- 1. Create the backgrounda. One solid clothb. Pieced together cloth
- 2. Add the Applique
- 3. Add Embellishment
 - a. Embroideryb. Sequinsc. Other items
- Sew all the top parts together
 a. (for example, each of you might be making a seperate section, bring them all together)
- 5. Make the "quilt sandwich"
- Quilt stitch the layers togethera. Quilt stitchesb. Could also do your embroidery at this point instead