



What is it?



Changing the surface of a textile through sewing, cutting, folding.

The Art of Manipulating Fabric


Colette Wolff



Gathering

Gathering: Fabric drawn together over rows of stitches









Shirring

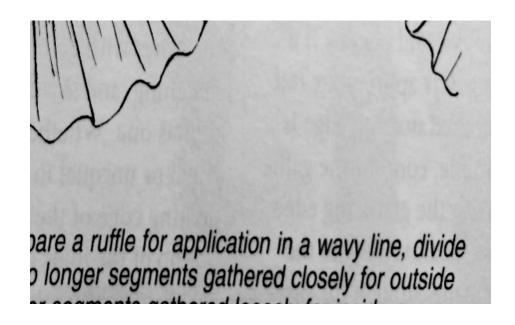
Fabric contracted to a smaller size when gathered on multiple rows in designated areas in parallel rows

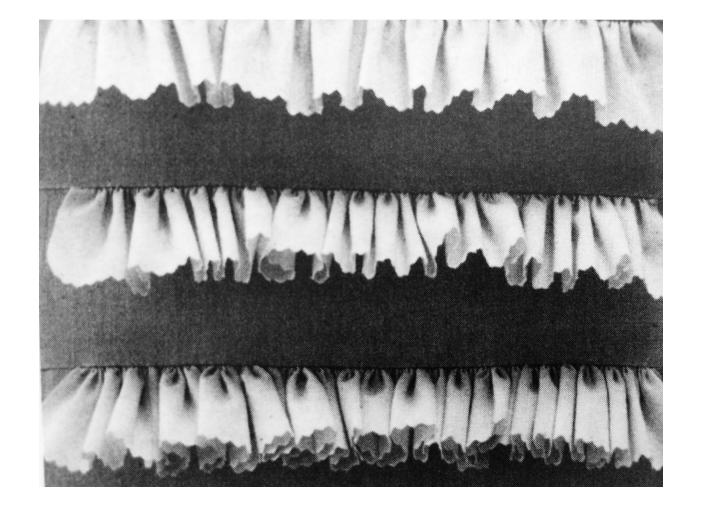





Ruffle

Strip of fabric with one long edge gathered to a shorter target and attached to flat fabric

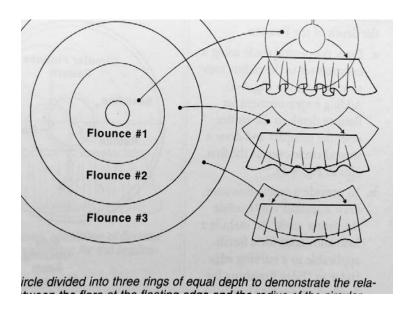


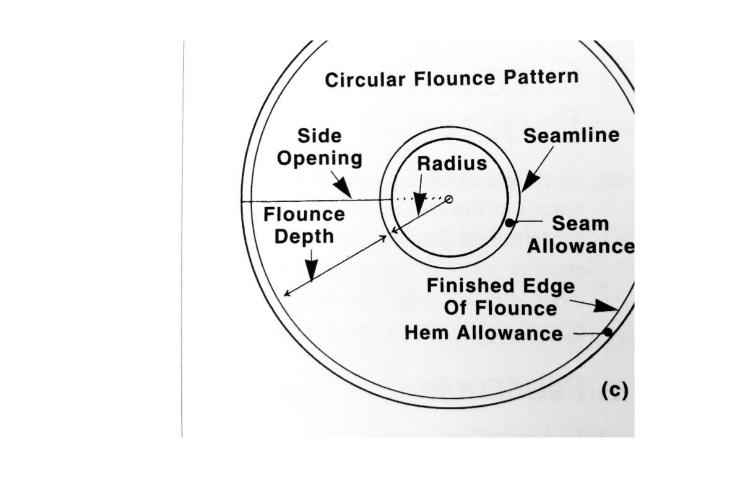





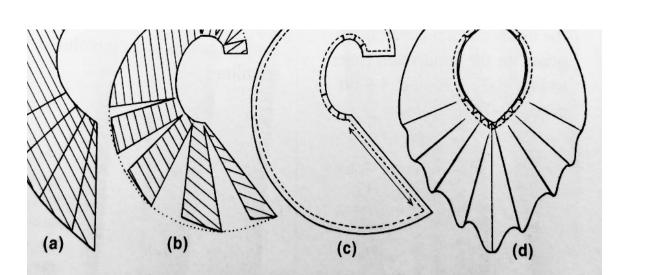
Flounces

Circle of fabric with a round cutout in the center, split open, straightened out, and seamed to another piece of fabric along its inner, shortest edge.






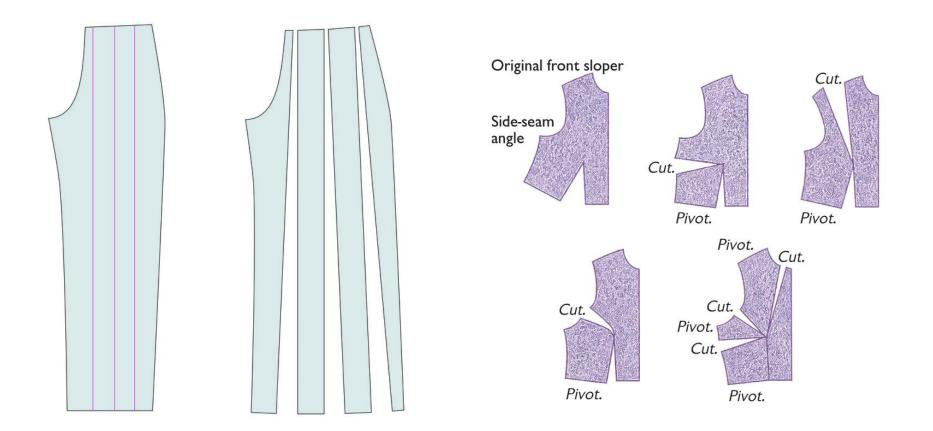




4-19. (a) Target pattern with lines indicating fold locations, (b) slashed and qually spread. (c) Final pattern with stitching line, clipping, and grainline tions. (d) Controlled flounce made from the pattern.

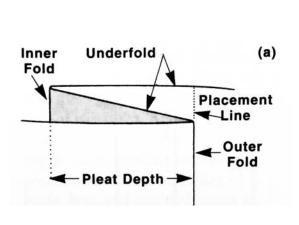


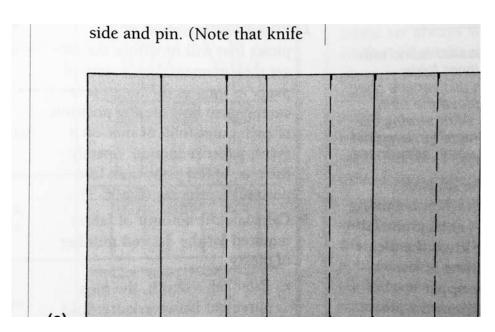
Slash and Spread Technique




Pleating


Folds pulled up from the surface of the fabric and held by stitching at the top and released below









FLAT PLE






-Two inverted pleat inserts set into curved-top cutouts.




oft cartridge pleats sewn to a stay visible behind the draped nent of folds that head each pleat.

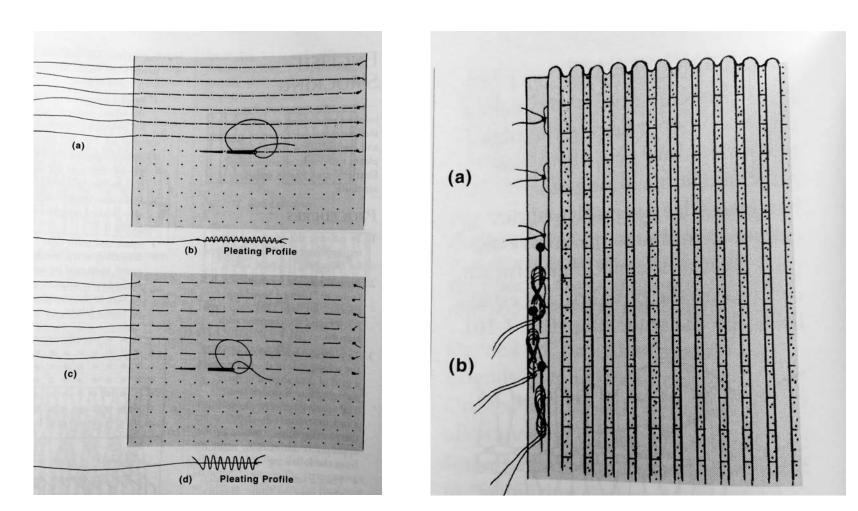


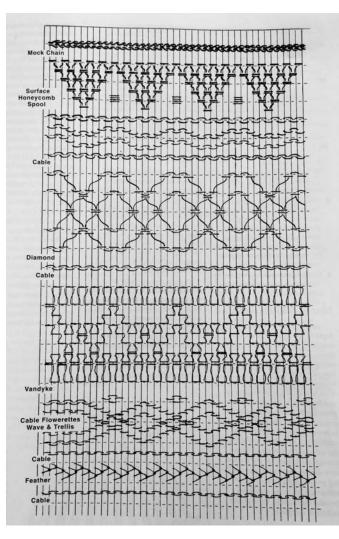
t of Manipulating Fabric


Smocking


Small pleats that are structured via stitching and regulated with rows of embroidery (English smocking, Direct smocking, North American smocking, Italian smocking)














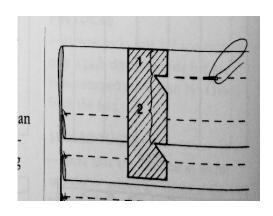


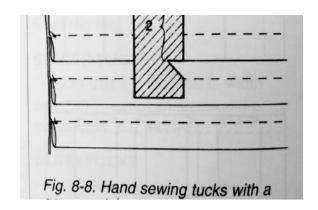






Tucking


Folds pulled up from the surface of the fabric and held by stitching from one end to the other










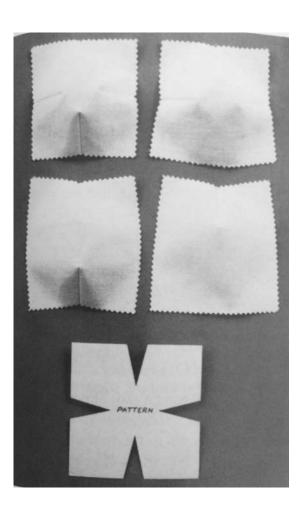






Darts

Segment of fabric folded (or removed) and stitched to create rises or drop in the structure



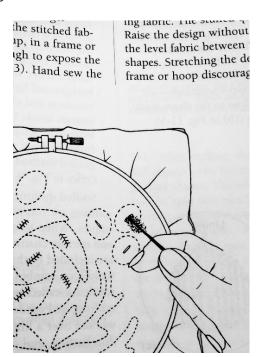







Stuffing


Filling stitched casings in the fabric with material



design that includes a looped row of corded quilting between the stuffing-raised figures (trapunto).




ar fo st h th



Demo Projects







Gathering 6" x 4" 8" x 4"

Pleating
5" x 12"

Darts 6" x 6"